Unit IV IoT Protocols

Course Objective: To learn the IoT protocols, cloud platforms and security issues in IoT

Points to cover

- Protocol Standardization for IoT
- M2M and WSN Protocols
- RFID Protocol
- Modbus Protocol
- Zigbee Architecture
- IP based Protocols:
 - MQTT (Secure)
 - 6LoWPAN
 - LoRa.

• #Exemplar/Case Studies :LoRa based Smart Irrigation System.

Standardizing the IoT

- Smart objects produce large volumes of data.
- This data needs to be managed, processed, transferred and stored securely.
- Standardization is the key to achieve universally accepted specifications and protocols for true interoperability between devices and applications.
- The use of standards:
 - > ensures interoperable and cost-effective solutions
 - > opens up opportunities in new areas
 - > allows the market to reach its full potential

IoT Standardization Efforts

- The IoT- A (Internet of Things architecture) is targeting a holistic(universal) architecture for all IoT sectors.
- 17 European organizations from nine countries are a part of IoT- A.

Protocol Standardization for IoT

- IoT-Architecture is one of the few efforts targeting a holistic architecture for all IoT sectors
- This consortium consists of 17 European organizations from nine countries
- Summarized current status of IoT standardization as
 - Fragmented architectures
 - No holistic approach to implement IoT has yet been proposed
 - Many island solutions do exist (RFID, sensor nets, etc.)
 - Little cross-sector reuse of technology and exchange of knowledge

Current IoT Standardization is a problem, so.... What could be Done to Solve this???

Proposed Solution By IoT-A for Standardization

- Create Architectural foundation for IoT, that will be operable with future Internet
- Use Existing technologies instead of creating new ones.
- Demonstrating the applicability of IoT in a set of use cases
- Establish a strong stakeholder group to remove the barriers and accept IoT on wide scale
- Combine various IoT technologies into a single entity

Groups doing IoT Standardization

- Work Package Framework (WPF)
- International Telecommunication Union Standardization Sector(ITU-T)
- Internet Protocol for Smart Objects (IPSO)

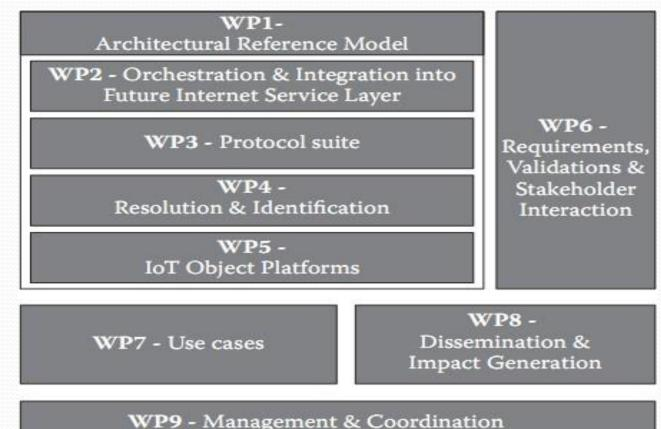
> Aim to form an open group of companies to market and educate about how to use IP for IoT smart objects based on an all- IP holistic approach

Work Package Framework

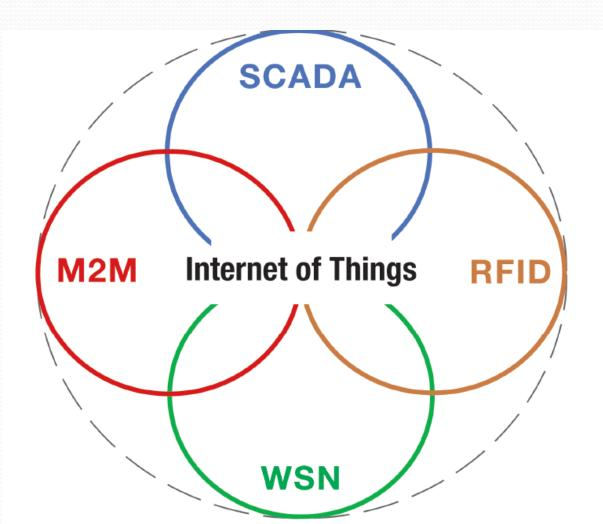
- An IoT framework is a set of tools, standards, and protocols that provide a structure for developing and deploying IoT applications and services.
- It typically includes hardware, software, networking elements, device management, security, data management, application development, and a cloudbased platform

Work Package Framework

• The WPF divides the implementation standards of IoT into hierarchical groups of tasks



Four Pillars of IoT



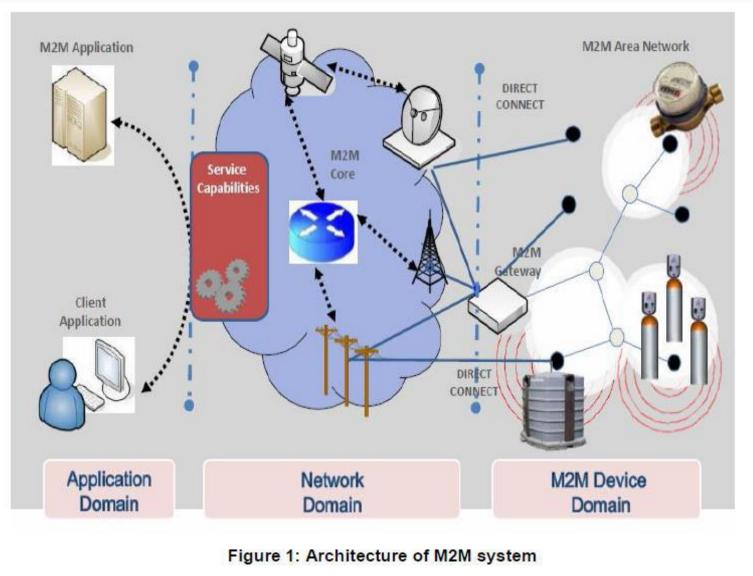
M2M

- Machine to Machine
- Enables flow of data between machines which monitors data by means of sensors and at other end extracts the information on gathered data and processes it.
- Subset of IoT
- It uses WAN, GPRS, Cellular and Fixed N/w's

M2M Architecture

Components of M2M architecture are :
1)M2M Devices
2)M2M Area Network i.e Device Domain
3)M2M Gateway
4)M2M Communcation N/w's : Network Domain
5)M2M Applications i.e Application Domain

M2M Architecture

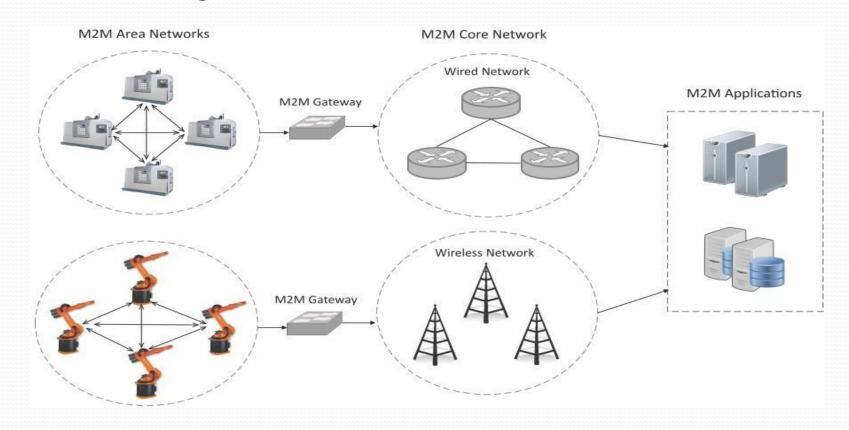


M2M Devices

- Device that are capable of replying to request for data contained within those devices or capable of transmitting data autonomously are M2M Devices.
- Sensors and communication devices are the endpoints of M2M applications.

Machine-to-Machine (M2M)

• Machine-to-Machine (M2M) refers to networking of machines (or devices) for the purpose of remote monitoring and control and data exchange.



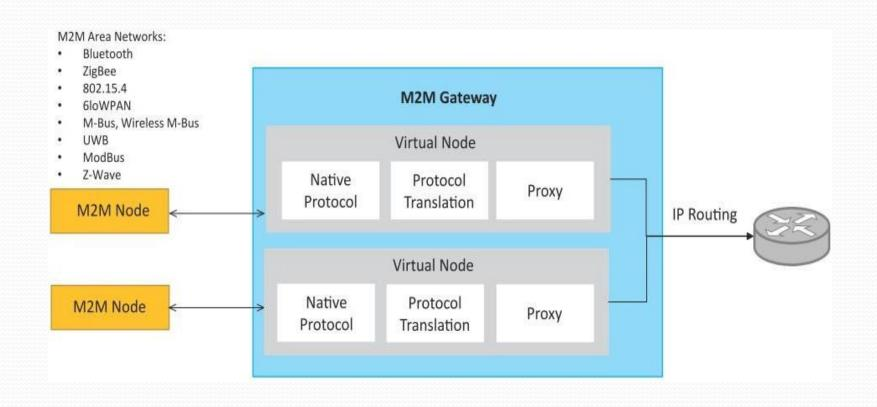
Machine-to-Machine (M2M)

- An M2M area network comprises of machines (or M2M nodes) which have embedded hardware modules for sensing, actuation and communication.
- Various communication protocols can be used for M2M local area networks such as ZigBee, Bluetooh, ModBus, M-Bus, Wirless M-Bus, Power Line Communication (PLC), 6LoWPAN, IEEE 802.15.4, etc.
- The communication network provides connectivity to remote M2M area networks.
- The communication network can use either wired or wireless networks (IP- based).
- While the M2M area networks use either proprietary or non-IP based communication protocols, the communication network uses IP-based networks.

M2M gateway

• Since non-IP based protocols are used within M2M area networks, the M2M nodes within one network cannot communicate with nodes in an external network.

• To enable the communication between remote M2M area networks, M2M gateways are used.



Difference between IoT and M2M

Communication Protocols

- M2M and IoT can differ in how the communication between the machines or devices happens.
- M2M uses either proprietary or non-IP based communication protocols for communication within the M2M area networks.
- Machines in M2M vs Things in IoT
 - The "Things" in IoT refers to physical objects that have unique identifiers and can sense and communicate with their external environment (and user applications) or their internal physical states.
 - M2M systems, in contrast to IoT, typically have homogeneous machine types within an M2M area network.

Difference between IoT and M2M

Hardware vs Software Emphasis

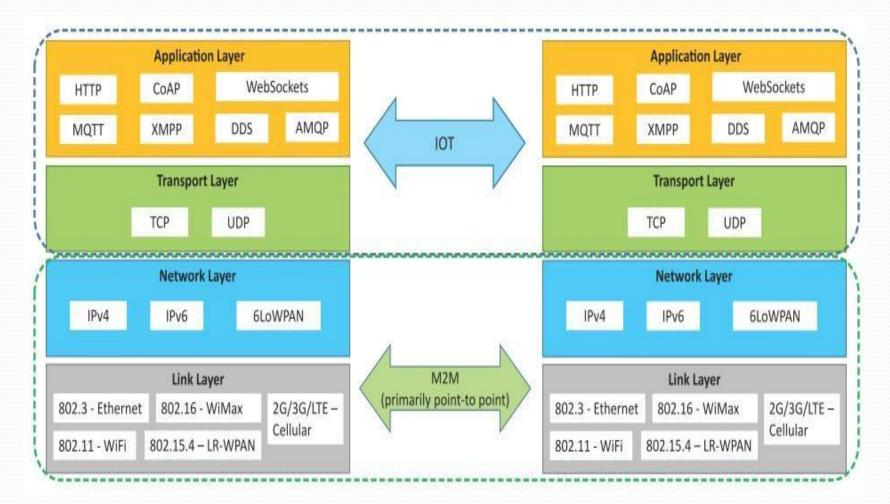
• While the emphasis of M2M is more on hardware with embedded modules, the emphasis of IoT is more on software. • Data Collection & Analysis

- M2M data is collected in point solutions and often in on-premises storage infrastructure.
- In contrast to M₂M, the data in IoT is collected in the cloud (can be public, private or hybrid cloud).

Applications

- M2M data is collected in point solutions and can be accessed by onpremises applications such as diagnosis applications, service management applications, and on- premisis enterprise applications.
- IoT data is collected in the cloud and can be accessed by cloud applications such as analytics applications, enterprise applications, remote diagnosis and management applications, etc.

Communication in IoT vs M2M



M2M applications



Primary Goal of M2M Communication

- To enable machines to interact and share information autonomously, thereby improving operational efficiency, reducing costs, and enhancing productivity.
- By facilitating seamless connectivity between devices, M2M empowers organizations to remotely monitor and manage assets, collect valuable data insights, and automate routine tasks.
- Whether it's tracking inventory levels in a warehouse, environmental monitoring in agricultural fields, or optimizing energy usage in buildings with smart metering solutions, *M2M communication enables smarter decision-making and proactive interventions*.

M2M Protocols

- At the core of the success of M2M communication within the broader landscape of IoT lies in the protocols governing device interaction and data exchange.
- These protocols, adapted for diverse applications and network environments, are pivotal in ensuring interoperability, reliability, and security.
- Among the notable M2M protocols are
 MQTT (Message Queuing Telemetry Transport)
 CoAP (Constrained Application Protocol)
 AMQP (Advanced Message Queuing Protocol)

1.MQTT

- Message Queuing Telemetry Transport
- A messaging protocol that allows devices to communicate over the internet and is commonly used in the Internet of Things (IoT)
- It's designed to be lightweight, easy to implement, and efficient, making it ideal for use in resource-constrained environments.

Key Features Of MQTT

- **Origin** : MQTT was originally named MQ TT, or MQ Telemetry Transport, and was developed in the early 1990s.
- **Publish/subscribe** : MQTT uses a publish/subscribe (Pub/Sub) model, where a sender (publisher) and receiver (subscriber) communicate through topics. The MQTT broker filters messages and distributes them to the subscribers.
- Low overhead : MQTT has a small code footprint and low power consumption, making it ideal for devices with limited processing power and battery life.
- **Binary message format** : MQTT uses a binary message format for communication, which is different from other protocols like HTTP or SMTP that use text-based formats.
- **Security** : MQTT supports SSL/TLS, which allows clients to log in using a certificate. There are multiple TCP channels for different security levels, including unencrypted, encrypted, and encrypted with a client certificate.

MQTT

- Notable for its lightweight and efficient messaging
- Extensively utilized in IoT applications where bandwidth and power limitations are prevalent
- Publish-subscribe architecture allows devices to subscribe to topics and receive relevant messages
 - suitable for scenarios requiring real-time data updates and event-triggered communication

What is MQTT? [AWS....]

- A standards-based messaging protocol, or set of rules, used for machine-to-machine communication.
- Smart sensors, wearables, and other Internet of Things (IoT) devices typically have to transmit and receive data over a resource-constrained network with limited bandwidth.
- These IoT devices use MQTT for data transmission, as it is easy to implement and can communicate IoT data efficiently.
- MQTT supports messaging between devices to the cloud and the cloud to the device.

Why is the MQTT protocol important?

Benefits:

Lightweight and efficient

• MQTT implementation on the IoT device requires minimal resources, so it can even be used on small microcontrollers. For example, a minimal MQTT control message can be as little as two data bytes. MQTT message headers are also small so that you can optimize network bandwidth.

• Scalable

• MQTT implementation requires a minimal amount of code that consumes very little power in operations. The protocol also has built-in features to support communication with a large number of IoT devices. Hence, you can implement the MQTT protocol to connect with millions of these devices.

• Reliable

• Many IoT devices connect over unreliable cellular networks with low bandwidth and high latency. MQTT has built-in features that reduce the time the IoT device takes to reconnect with the cloud. It also defines three different quality-of-service levels to ensure reliability for IoT use cases— at most once (o), at least once (1), and exactly once (2).

• Secure

• MQTT makes it easy for developers to encrypt messages and authenticate devices and users using modern authentication protocols, such as OAuth, TLS1.3, Customer Managed Certificates, and more.

Well-supported

• Several languages like Python have extensive support for MQTT protocol implementation. Hence, developers can quickly implement it with minimal coding in any type of application.

PRINCIPLE BEHIND MQTT

Space decoupling

- The publisher and subscriber are not aware of each other's network location and do not exchange information such as IP addresses or port numbers.
- Time decoupling
 - The publisher and subscriber don't run or have network connectivity at the same time.
- Synchronization decoupling
 - Both publishers and subscribers can send or receive messages without interrupting each other. For example, the subscriber does not have to wait for the publisher to send a message.

MQTT Components

MQTT client

- Any device from a server to a microcontroller that runs an MQTT library
- If the client is sending messages, it acts as a publisher, and if it is receiving messages, it acts as a receiver.
- Basically, any device that communicates using MQTT over a network can be called an MQTT client device.

2. MQTT broker

- The backend system which coordinates messages between the different clients
- Responsibilities of the broker include receiving and filtering messages, identifying clients subscribed to each message, and sending them the messages.
- It is also responsible for other tasks such as:
 - Authorizing and authenticating MQTT clients
 - Passing messages to other systems for further analysis
 - Handling missed messages and client sessions

3. MQTT connection

- Clients and brokers begin communicating by using an MQTT connection.
- Clients initiate the connection by sending a *CONNECT* message to the MQTT broker.
- The broker confirms that a connection has been established by responding with a *CONNACK* message.
- Both the MQTT client and the broker require a TCP/IP stack to communicate. Clients never connect with each other, only with the broker.

How does MQTT work?

- 1. An MQTT client establishes a connection with the MQTT broker.
- 2. Once connected, the client can either publish messages, subscribe to specific messages, or do both.
- 3. When the MQTT broker receives a message, it forwards it to subscribers who are interested.

MQTT topic

- The term 'topic' refers to keywords the MQTT broker uses to filter messages for the MQTT clients.
- Topics are organized hierarchically, similar to a file or folder directory.
 - For example, consider a smart home system operating in a multilevel house that has different smart devices on each floor.

• In that case, the MQTT broker may organize topics as: ourhome/groundfloor/livingroom/light ourhome/firstfloor/kitchen/temperature

MQTT publish

- MQTT clients publish messages that contain the topic and data in byte format.
- The client determines the data format such as text data, binary data, XML, or JSON files.
- For example, a lamp in the smart home system may publish a message *on* for the topic

livingroom/light

MQTT subscribe

- MQTT clients send a *SUBSCRIBE* message to the MQTT broker, to receive messages on topics of interest.
- This message contains a unique identifier and a list of subscriptions.
- For example, the smart home app on your phone wants to display how many lights are on in your house.
- It will subscribe to the topic *light* and increase the counter for all *on* messages.

What is MQTT over WSS?

- MQTT over WebSockets (WSS) is an MQTT implementation to receive data directly into a web browser.
- The MQTT protocol defines a JavaScript client to provide WSS support for browsers.
- In this case, the protocol works as usual but it adds additional headers to the MQTT messages to also support the WSS protocol.
- Think of it as the MQTT message payload wrapped in a WSS envelope.

2.CoAP: What Is The CoAP Protocol?

- Constrained Application Protocol
- A specialized internet application protocol for constrained devices.
- It was designed to allow small, low-power devices to join the Internet of Things (IoT).
- The protocol allows these devices to communicate with the wider Internet using minimal resources.
- A small base specification that can be extended with additional functionality when needed.
- It operates over UDP and provides a request/response interaction model between application endpoints, enabling interoperability among different types of devices.
- Highly reliable, with mechanisms in place to ensure message delivery, even in cases of limited network connectivity or device power.
 - This makes it suitable for IoT devices, which often operate in challenging network environments.

Key Features of CoAP

- <u>RESTful Architecture</u>
- <u>Built-In Discovery</u>
- <u>Asynchronous Message Exchanges</u>
- Optional Reliability with Confirmable Messages

RESTful Architecture

- CoAP uses a RESTful (Representational State Transfer) architecture.
- It follows a set of constraints that allow it to operate efficiently over a large, distributed network.
- In a RESTful system, data and functionality are considered resources, and these resources are accessed using a standard, uniform interface.

Built-In Discovery

- The CoAP protocol's built-in discovery mechanism allows devices to discover resources on other devices without requiring any prior knowledge of their existence.
- This is especially useful in IoT networks, where devices may be constantly joining and leaving the network.
- The built-in discovery feature in CoAP is achieved through the use of a well-known 'core' resource that provides a list of available resources on a device.
- This resource can be queried by other devices on the network, allowing them to discover what resources are available and how to interact with them.

Asynchronous Message Exchanges

- CoAP supports asynchronous message exchanges, which is crucial for IoT networks where devices may not always be connected or available.
- With asynchronous message exchanges, a device can send a request to another device and then continue with other tasks without waiting for a response.
- The response can be processed once it arrives, even if delayed.
- This feature uses a message identifier in each CoAP message, which allows a device to match responses with requests.
- This, in conjunction with the ability to retransmit lost messages, ensures a high level of reliability in message exchanges.

Optional Reliability with Confirmable Messages

- CoAP offers optional reliability through the use of confirmable messages.
- When a device sends a confirmable message, it expects an acknowledgement from the recipient.
- If no acknowledgement is received within a certain time, the message is retransmitted.
- This feature allows CoAP to provide reliable communication in environments where network connectivity is unreliable.
- Devices can ensure that critical messages are received and processed.

Use Cases of CoAP

- Smart Home Automation
- Industrial IoT
- Wearables and Healthcare
- Energy Management

Pros of CoAP Protocol

- Lightweight
- Fast
- Efficient Encoding
- Stateless Communication

Cons of CoAP Protocol

• Less Mature than Alternatives :

- less mature than some of its alternatives, such as HTTP and MQTT.
- This means that there are fewer resources available for developers, such as libraries and tools, which can make the development process more challenging.

• NAT Traversal :

- Network Address Translation
- Because it uses UDP, which does not establish a connection before sending data, CoAP can have issues with NAT traversal, as the router may not know where to send the response.
- To overcome this issue, the CoAP protocol needs to use techniques such as UDP hole punching, which can be complex and resource-intensive.

• Fragmentation:

- occurs when a message is too large to fit into a single packet and needs to be divided into smaller fragments.
- This can increase the complexity of the protocol and decrease its efficiency.
- the loss of a single fragment can result in the loss of the entire message. This can be particularly problematic in unreliable networks, where packet loss is common.

CoAP vs. MQTT

Feature	MQTT	СоАР
Purpose	Messaging and communication in IoT	Designed for resource- constrained devices in IoT
Transport Protocol	TCP (Transmission Control Protocol)	UDP (User Datagram Protocol)
Communication Style	Publish/Subscribe model	Request/Response model
Header Size	2 bytes fixed header	4 bytes fixed header
Payload Format	Supports binary and text payloads	Supports binary and text payloads
QoS (Quality of Service)	Levels 0, 1, and 2 for message delivery	Reliability through "confirmable" and "non- confirmable" messages
Message Types	Publish, Subscribe, Connect, Disconnect, etc.	GET, POST, PUT, DELETE, etc.

CoAP vs. MQTT

Feature	MQTT	СоАР
Resource Discovery	Not inherent, requires additional mechanisms	Built-in resource discovery through CoRE Link Format
Security	Supports SSL/TLS for encryption and authentication	Datagram Transport Layer Security (DTLS) for secure communication
Connection Overhead	Maintains persistent connections	Lightweight connection setup
Scalability	Well-suited for large-scale deployments	Designed for constrained devices and networks
Header Compression	No built-in header compression	Uses CoAP-specific header compression
Message Compression	Supports message payload compression	Supports message payload compression
Use Cases	Wide range of IoT applications	Constrained devices with limited resources

3. AMQP (Advanced Message Queuing Protocol)

- AMQP is the Internet Protocol for Messaging
- The Advanced Message Queuing Protocol (AMQP) is an open standard for passing business messages between applications or organizations.
- It connects systems, feeds business processes with the information they need and reliably transmits onward the instructions that achieve their goals.

What is AMQP?

- Advanced Message Queuing Protocol
- It is a protocol that is used for communication between applications.
- It is a lightweight, protocol that supports the applications for data transfer.
- This protocol is used for its scalability and modularity with the technologies.

Components of AMQP

- Exchanges: The exchange is responsible for fetching messages and properly arranging them in the appropriate queue
- **Channel:** A channel is a multiplexed virtual connection between AMQP peers that is built into an existing connection.
- **Message Queue:** It is a unique entity that connects messages to their resources or points.
- **Binding:** Bindings are a set of predetermined instructions for queuing and exchanging. It manages message transmission and delivery.
- Virtual Host: Vhost is a platform that provides isolation capabilities within the broker. Multiple vhosts may be functional at the same time, depending on the users and their access rights.
- Layers of AMQP



- Function Layer: The function layer handles basic file transfer transactions, message queues, access, and control streaming.
- **Transport layer:** Framing content data representation and error management.

AMQP Key Capabilities

AMQP connects across:

- Organizations applications in different organizations
- Technologies applications on different platforms
- Time systems don't need to be available simultaneously
- Space reliably operate at a distance, or over poor networks

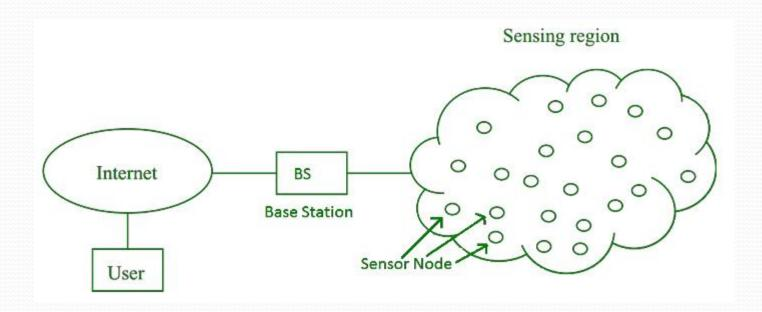
AMQP Key Features

- Security
- Reliability
- Interoperability
- Standard
- Open

Wireless Sensor Network (WSN)

- An infrastructure-less wireless network that is deployed in a large number of wireless sensors in an ad-hoc manner that is used to monitor the system, physical, or environmental conditions.
- Sensor nodes are used in WSN with the onboard processor that manages and monitors the environment in a particular area.
- They are connected to the Base Station which acts as a processing unit in the WSN System.
- The base Station in a WSN System is connected through the Internet to share data. WSN can be used for processing, analysis, storage, and mining of the data.

Wireless Sensor Network Architecture



Wireless Sensor Network Architecture

A Wireless Sensor Network (WSN) architecture is structured into three main layers:

- **Physical Layer**: This layer connects sensor nodes to the base station using technologies like radio waves, infrared, or Bluetooth. It ensures the physical communication between nodes and the base station.
- **Data Link Layer**: Responsible for establishing a reliable connection between sensor nodes and the base station. It uses protocols such as IEEE 802.15.4 to manage data transmission and ensure efficient communication within the network.
- **Application Layer**: Enables sensor nodes to communicate specific data to the base station. It uses protocols like_ZigBee to define how data is formatted, transmitted, and received, supporting various applications such as environmental monitoring or industrial control.

 These layers work together to facilitate the seamless operation and data flow within a Wireless Sensor Network, enabling efficient monitoring and data collection across diverse applications.

Advantages of WSN

- Low cost: WSNs consist of small, low-cost sensors that are easy to deploy, making them a cost-effective solution for many applications.
- Wireless communication: WSNs eliminate the need for wired connections, which can be costly and difficult to install. Wireless communication also enables flexible deployment and reconfiguration of the network.
- Energy efficiency: WSNs use low-power devices and protocols to conserve energy, enabling long-term operation without the need for frequent battery replacements.
- Scalability: WSNs can be scaled up or down easily by adding or removing sensors, making them suitable for a range of applications and environments.
- **Real-time monitoring:** WSNs enable real-time monitoring of physical phenomena in the environment, providing timely information for decision making and control.

Disadvantages of WSN

- Limited range: The range of wireless communication in WSNs is limited, which can be a challenge for large-scale deployments or in environments with obstacles that obstruct radio signals.
- Limited processing power: WSNs use low-power devices, which may have limited processing power and memory, making it difficult to perform complex computations or support advanced applications.
- **Data security:** WSNs are vulnerable to security threats, such as eavesdropping, tampering, and denial of service attacks, which can compromise the confidentiality, integrity, and availability of data.
- **Interference:** Wireless communication in WSNs can be susceptible to interference from other wireless devices or radio signals, which can degrade the quality of data transmission.
- **Deployment challenges:** Deploying WSNs can be challenging due to the need for proper sensor placement, power management, and network configuration, which can require significant time and resources.
 - while WSNs offer many benefits, they also have limitations and challenges that must be considered when deploying and using them in real-world applications.

M2M and WSN Protocols

- Most M2M applications are developed today in a highly customized fashion
- High-level M2M architecture from M2M Standardization Task Force (MSTF) does include fixed & other non cellular wireless networks
 - Means it's generic, holistic IoT architecture even though it is M2M architecture
- M2M and IoT sometimes are used interchangeably in the United States

M2M and WSN Protocols

- Other M₂M standards activities include:
 - Data transport protocol standards M2MXML, JavaScript Object Notation (JSON), BiTXML, WMMP, MDMP
 - Extend OMA [Open Mobile Alliance] DM [Device Management] to support M2M devices protocol management objects
 - M2M device management, standardize M2M gateway
 - M2M security and fraud detection
 - Network API's M2M service capabilities
 - Remote management of device behind gateway/firewall
 - Open REST-based API for M2M applications

Internet Protocol for Smart Objects

- The IPSO Alliance is an open, informal and thought-leading association of like-minded organizations and individuals that promote the value of using the Internet Protocol for the networking of Smart Objects.
- **IP Stack** can easily run on tiny, battery operated embedded devices as it is long-lived and stable technology.
- The role of the alliance is to ensure how IPv4, IPv6, and 6LoWPAN are used, deployed and provided to all potential users.

Internet Protocol for Smart Objects

 Mobile IP is an approach by IETF (Internet Engineering Task Force) which manages the movement of mobile devices over IPV4 and IPV6

M2M Standardization Efforts

M2M Standardization Task Force (MSTF) coordinate the efforts of individual standards development organizations (SDO)for M2M Applications

These **define a conceptual framework** for M2M applications and **specify a service layer** that will enable application developers to create applications that operate transparently across different vertical domains

M2M standards activities include the following

- Use JSON as Data Transport Format
- Resolve IP addressing issues for devices IPV6
- Use Open REST- based API for M2M applications
- Remote management of devices behind a gateway or firewall be done
- Fix the charging standars

WSN Standardization Efforts

There are number of standardization bodies in the field of WSNs

The IEEE focuses on the physical and MAC layers

IETF works on layers 3 and above.

WSN Standardization Efforts

IEEE 1451 is a set of smart transducer interface standards **developed** by the **IEEE Instrumentation and Measurement Society's Sensor Technology Technical Committee** that **describe** a set of open, common, network- **independent communication interfaces** for connecting sensors or actuators) to microprocessors, instrumentation systems, and control/field networks

The goal of the IEEE 1451 family of standards is to allow the access of transducer data through a common set of interfaces whether the transducers are connected to systems or networks via a wired or wireless means

WSN Standardization Efforts ... IEEE 1451 Activities

1451.0-2007 Common Functions, Communication Protocols

1451.1-1999 Network Capable Application Processor Information Model

1451.2-1997 Transducer to Microprocessor Communication Protocols

1451.3-2003 Digital Communication Formats for Distributed Multi- drop Systems

WSN Standardization Efforts ... IEEE 1451 Activities

1451.4-2004 Mixed- mode Communication Protocols

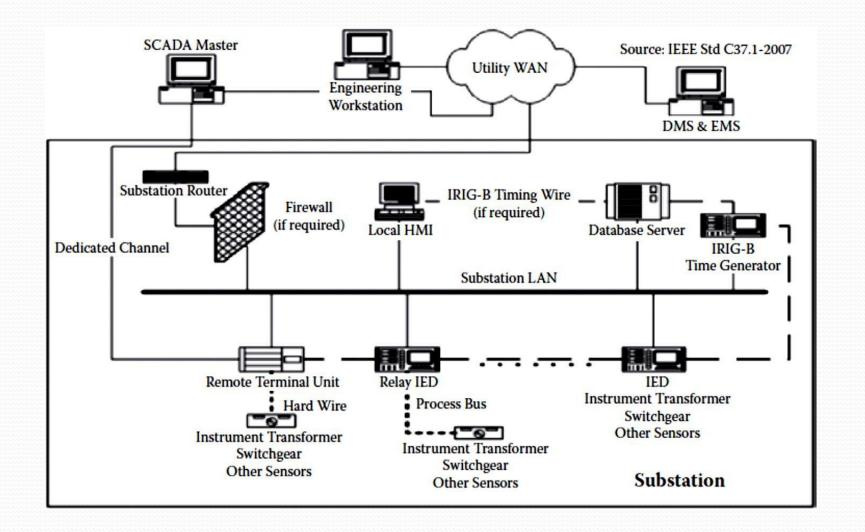
1451.5-2007 Wireless Communication Protocols

1451.7-2010 Transducers to Radio Frequency Identification (RFID) Systems Communication Protocols

SCADA and RFID Protocols

- Supervisory Control And Data Acquisition
- One of the IoT pillars to represent the whole industrial automation arena
- IEEE created standard specification called Std C37.1[™], for SCADA & automation systems in 2007
- In recent years, network-based industrial automation has greatly evolved
- With the use of intelligent electronic devices (IEDs), or IoT devices in our terms, in substations and power stations

SCADA and RFID Protocols



SCADA and RFID Protocols

- The processing is now distributed
- Functions that used to be done at control center can now be done by IED i.e. M2M between devices
- Due to restructuring of electric industry, traditional vertically integrated electric utilities are replaced by many entities such as
 - GENCO (Generation Company),
 - TRANSCO (Transmission Company),
 - DISCO (Distribution Company),
 - ISO (Independent System Operator), etc.

Question

• Demonstrate the need of stadardization of IoT protocols and list different IoT protocols. [8]

- It should be noted that not everything about standardization is positive
- Standardization is like a double-edged sword:
 - Critical to market development
 - But it may threaten innovation and inhibit change when standards are accepted by the market
- Standardization and innovation are like yin & yang
- They could be contradictory to each other in some cases, even though this observation is debatable

- Different consortia, forums and alliances have been doing standardization in their own limited scope
- For example, 3GPP covers only cellular wireless networks while EPCglobal's middleware covers only RFID events
- Even within same segment, there are more than one consortium or forum doing standardization without enough communication with each other
- Some are even competing with each other

- Some people believe that the IoT concept is well established
- However, some gray zones remain in the definition, especially which technology should be included
- Following two issues for IoT standardization in particular and ICT standardization in general may never have answers:

- 1. ICT standardization is a highly decentralized activity. How can the individual activities of the network of extremely heterogeneous standardssetting bodies be coordinated?
- 2. It will become essential to allow all interested stakeholders to participate in the standardization process toward the IoT and to voice their respective requirements and concerns. How can this be achieved?

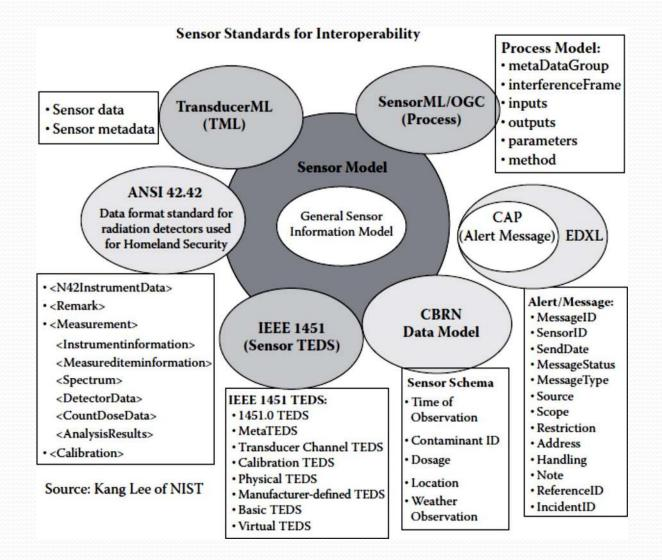
- Already discussed about two pillars of the Internet
- HTML/HTTP combination of data format and exchange protocol is the foundation pillar of WWW
- Described great number of data standards and protocols proposed for four pillar domains of IoT
- Many issues still impede the development of IoT and especially WoT vision

- Many standardization efforts have been trying to define unified data representation, protocol for IoT
- Before IoT, Internet was actually an Internet of documents or of multimedia documents
- Two pillars of Internet including HTML/HTTP turned the Internet into WWW
- We need to turn the IoT into the WoT
- What will it take to make this to happen?

- Do we need a new HTML/HTTP-like standard for MTC and WoT? If there is no need to reinvent the wheel, what extensions do we need to build on top of HTML/HTTP or HTML5?
- Browser is intended for humans, so do we need new browser for machines to make sense of ocean of machine-generated data? If not, what extensions do we need to make to the existing browsers?

• Today, most new protocols are built on top of XML. For OS there must be XML-based data format standards or a metadata standard to represent the machine-generated data (MGD). Is it possible to define such a metadata standard that covers everything?

- There are many different levels of protocols
- But the ones that most directly relate to business and social issues are the ones closest to the top
- so-called application protocols such as HTML/HTTP for the web
- Web has always been visual medium, but restricted
- Until recently, HTML developers were limited to CSS & JavaScript in order to produce animations
- Or they would have to rely on a plug-in like Flash



IoT Protocols

- IEEE 802.15.4 (6LoWPAN, LoRa)
- 1.Zigbee Architecture
- 2.Modbus
- 3.MQTT (Secure)

Introduction of IEEE 802.15.4 Technology

- IEEE 802.15.4 is
 - a low-cost
 - low-data-rate wireless access technology
 - for devices that are operated or work on batteries
- Describes how low-rate wireless personal area networks (LR-WPANs) function.

University Questions

- Explain IEEE 802.15.4 protocol in details. 7M
- What are the different topologies of 802.15.4? Explain with suitable diagram. [6]

IEEE 802.15.4 protocol standard

- IEEE 802.15.4 is the standard which is the basis for many low power wireless connectivity solutions including Zigbee, 6LoWPAN, Thread and many more.
- Provides a framework and the lower layers (Physical and MAC) in the OSI model for low cost, low power wireless connectivity networks.

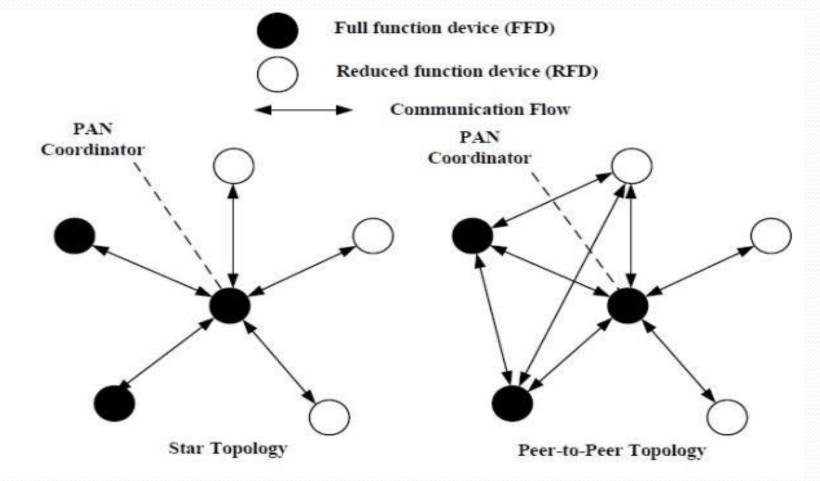
IEEE 802.15.4 Features

- Low power: Devices can be battery-powered or self-powered, and can "sleep" to save power.
- Low data rate: The standard specifies a maximum over-the-air data rate of 250 kbps in the 2.4 GHz band.
- Collision avoidance: Uses Carrier Sense Multiple Access Collision Avoidance (CSMA-CA).
- Secure communications: Integrated support for secure communications.
- Frequency bands: IEEE 802.15.4-compliant devices can operate in the 868/915/2450 MHz frequency bands.
- Precision ranging: Some PHYs provide precision ranging capability that is accurate to one meter.
- Time- and data-rate-sensitive applications: Supports both CSMA/CA and TDMA access modes.

IEEE 802.15.4.....

- It is the **base for the ZigBee**.
- Alternatively, it can be used **with 6LoWPAN**, the technology used to deliver the IPv6 version of the Internet Protocol (IP) over WPANs, **to define the upper layers**.
- Low power is one of the key elements of 802.15.4 as it is used in many areas where **remote sensors** need to operate on battery power, possibly for years without attention.

Network Topologies of IEEE 802.15.4 (a) Star topology (b) peer-to-peer topology



Topologies

• There are two fundamental device types in IEEE 802.15.4:

Full function device (FFD):

- 1. Supports any network topology,
- 2. can be capable of a network (PAN) coordinator and
- 3. can communicate to any other device.

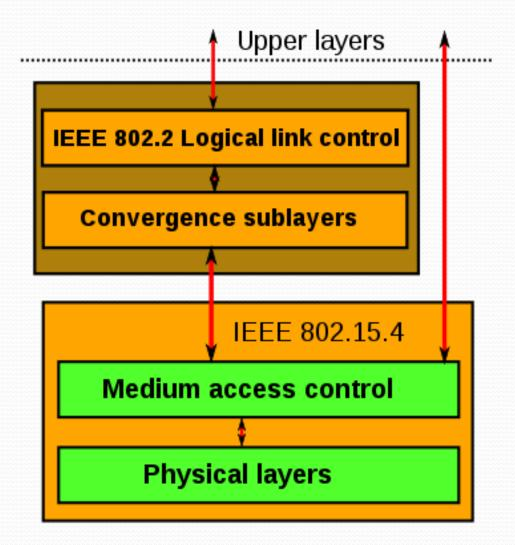
Reduced function device (RFD):

- 1. Limited to only a star topology,
- 2. cannot perform as a network coordinator,
- 3. can only communicate with a network coordinator

Protocol architecture of IEEE802.15.4

 provides the MAC and PHY layers, leaving the upper layers to be developed for specific higher later standards like Thread, Zigbee, 6LoWPAN and many others.

IEEE 802.15.4 protocol stack



IEEE 802.15.4 protocol stack....

Media access control (MAC) Layer

- enables the transmission of MAC frames through the use of the physical channel.
- Besides the data service, it offers a management interface and itself manages access to the physical channel and network beaconing.

Beacon frame

- Beacon frame is one of the management frames in IEEE 802.11 based WLANs.
- It contains **all the information** about the network.
- Beacon frames are transmitted periodically, they serve to announce the presence of a wireless LAN.
- Beacon frames are transmitted by the access point (AP).

University Asked Questions

- Explain Zigbee protocol in details. [7 Marks]
- Explain the Zigbee node types and their functions. [6]
- Explain Zigbee architecture with diagram. [5]

ZigBee Protocol

ZigBee

- A standards-based wireless technology developed to enable lowcost, low-power wireless machine-to-machine (M2M) and internet of things (IoT) networks.
- For low-data rate, low-power applications and is an open standard.
- IEEE 802.15.4-based specification for a suite of high-level communication protocols used to create personal area networks with small, low-power digital radios.
- Use: home automation, medical device data collection, other low-power low-bandwidth needs
- Designed for small scale projects which need wireless connection.

- Zigbee is low-cost and low-powered mesh network widely deployed for controlling and monitoring applications where it covers 10-100 meters within the range.
- Zigbee devices can transmit data over long distances by passing data through a mesh network of intermediate devices to reach more distant ones.
- connects the devices in zigzag manner like bee.
- This communication system is less expensive and simpler than the other proprietary short-range wireless sensor networks as Bluetooth and Wi-Fi.

Sample Zigbee Device



General Characteristics of Zigbee Standard

- Low Power Consumption
- Low Data Rate (20- 250 kbps)
- Short-Range (75-100 meters)
- Network Join Time (~ 30 msec)
- Support Small and Large Networks (up to 65000 devices (Theory); 240 devices (Practically))
- Low Cost of Products and Cheap Implementation (Open Source Protocol)
- Extremely low-duty cycle.
- 3 frequency bands with 27 channels.

Operating Frequency Bands

- Only one channel will be selected for use in a network
 - **1.** Channel o: 868 MHz (Europe)
 - 2. Channel 1-10: 915 MHz (the US and Australia)
 - **3.** Channel 11-26: 2.4 GHz (Across the World)

Features of Zigbee

1. Stochastic addressing: A device is assigned a random address and announced. Mechanism for address conflict resolution. Parents node don't need to maintain assigned address table.

2. Link Management: Each node maintains quality of links to neighbors. Link quality is used as link cost in routing.

3. Frequency Agility: Nodes experience interference report to channel manager, which then selects another channel

4. Asymmetric Link: Each node has different transmit power and sensitivity. Paths may be asymmetric.

5. Power Management: Routers and Coordinators use main power. End Devices use batteries.

Technologies for WPAN

A wireless personal area network (WPAN) is a lowpowered PAN carried over a short-distance wireless network technology such as:

- INSTEON- Home Automation Technology
- IrDA Infrared Data Association
- Wireless USB
- Bluetooth
- Z-Wave
- ZigBee

Applications

 Applications include wireless light switches, home energy monitors, traffic management systems, and other consumer and industrial equipment that requires short-range low-rate wireless data transfer.

Personal Area Network

 A personal area network (PAN) is a computer network used for data transmission amongst devices such as computers, telephones, tablets and personal digital assistants.

Question

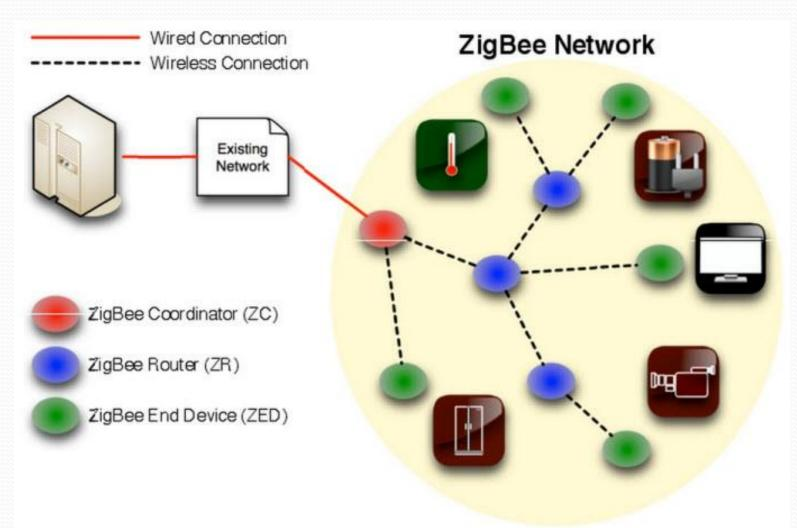
• Explain the Zigbee node types and their functions. [6]

Zigbee node types

Every **node** in a **ZigBee** network is one of three **types**:

- a ZigBee Coordinator (ZC),
- a **ZigBee** Router (ZR), or
- a **ZigBee** End-Device (ZED).

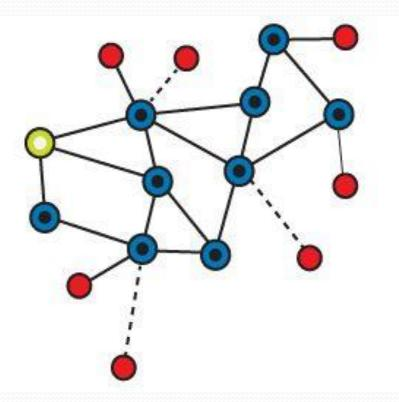
Zigbee Network

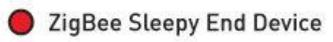


Zigbee Devices

- Zigbee system structure consists of three different types of devices such as Zigbee coordinator, Router and End device.
- Every Zigbee network must consist of **at least one coordinator** which acts as a root and bridge of the network. The coordinator is responsible for **handling and storing the information** while performing receiving and transmitting data operations.
- **Zigbee routers act as intermediary devices** that permit data to pass to and fro through them to other devices.
- End devices have limited functionality to communicate with the parent nodes such that the battery power is saved. The number of routers, coordinators and end devices depends on the type of network such as star, tree and mesh networks.

Zigbee network

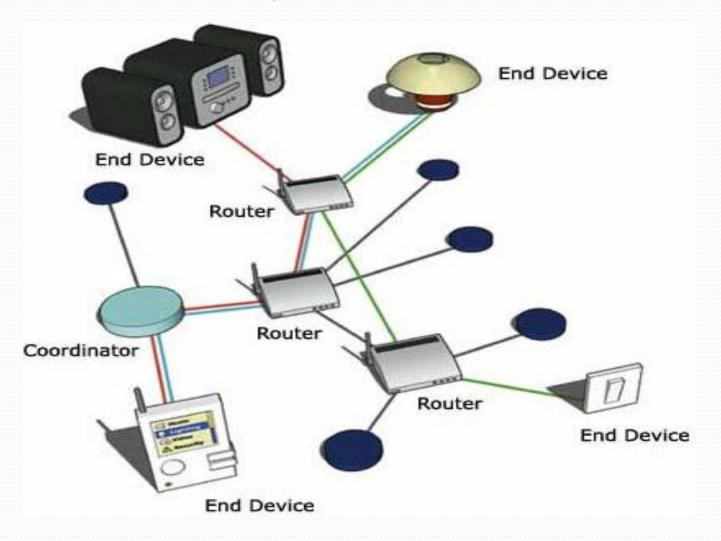






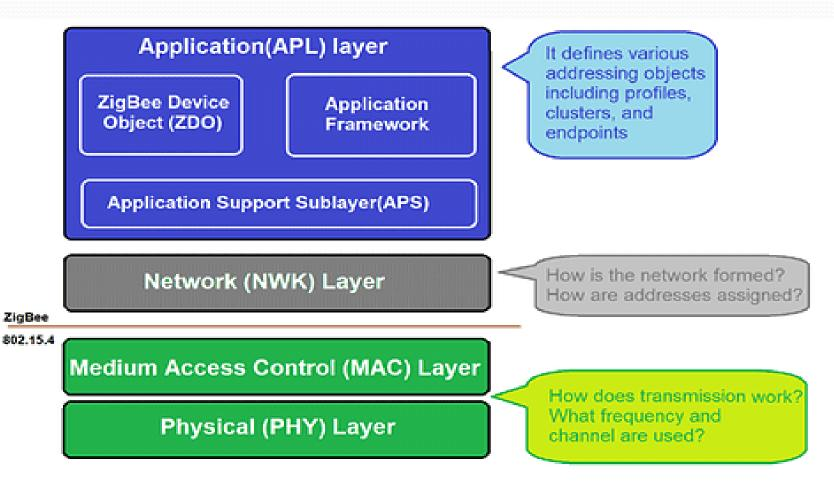


Zigbee Network

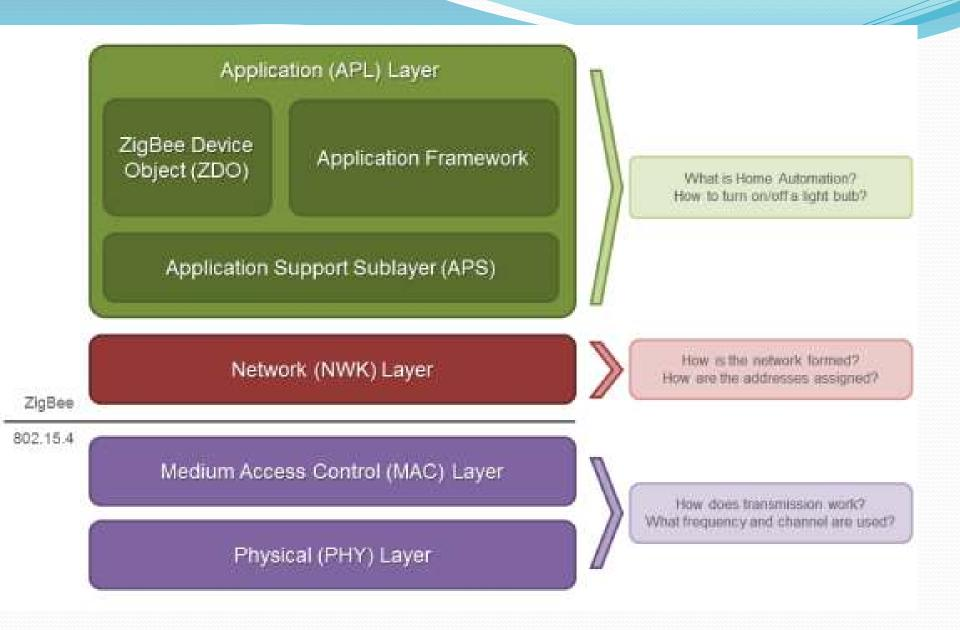


• Explain Zigbee architecture with diagram. 5

ZigBee protocol architecture / ZigBee Stack



AutomationForum.in



Zigbee stack layers

- Zigbee is built on the Physical (PHY) layer and Medium Access Control (MAC) sub-layer defined in the IEEE 802.15.4 standard.
- The Network layer takes care of the network structure, routing, and security.
- The application layer framework consists of the Application Support sub-layer (APS), the Zigbee device objects (ZDO) and user-defined applications that give the device its specific functionality.

ZigBee: 1. Network (NWK) Layer

- The network layer is responsible for ensuring the right use of the MAC sublayer and providing the application layer with an appropriate interface.
- It is responsible for setting up new devices and setting up new networks.
- The network layer provides security for the network, ensuring both authenticity and confidentiality of a transmission.
- There are three device kinds: end device ZigBee, router ZigBee and coordinator ZigBee.

ZigBee Layer2: Application Layer

- Application Support Sublayer (APS Layer) is responsible for:
 - binding tables
 - message forwarding between bound devices
 - group address definition and management
 - address mapping from 64-bit extended addresses to 16-bit NWK addresses
 - fragmentation and reassembly of packets
 - reliable data transport

Application Layer(1)

- 2. Application Framework defines various **addressing objects** including profiles, clusters, and endpoints.
- 3. ZigBee Device Object provides **device and service discovery** features and advanced network management capabilities.

Modbus Protocol

- Explain the Modbus message framing and transmission modes. [6]
- Explain ModBus protocol in detail. [7]

Modbus Protocol

- Modbus mainly used for connecting industrial electronic devices.
- It is a serial communication protocol.
- The Modbus protocol is uses master/slave (Client/server) architecture based on query/response model.

Modbus

- Modbus allows communication between many devices connected to the same network
 - a system that measures temperature and humidity and communicates the results to a computer.

Modbus

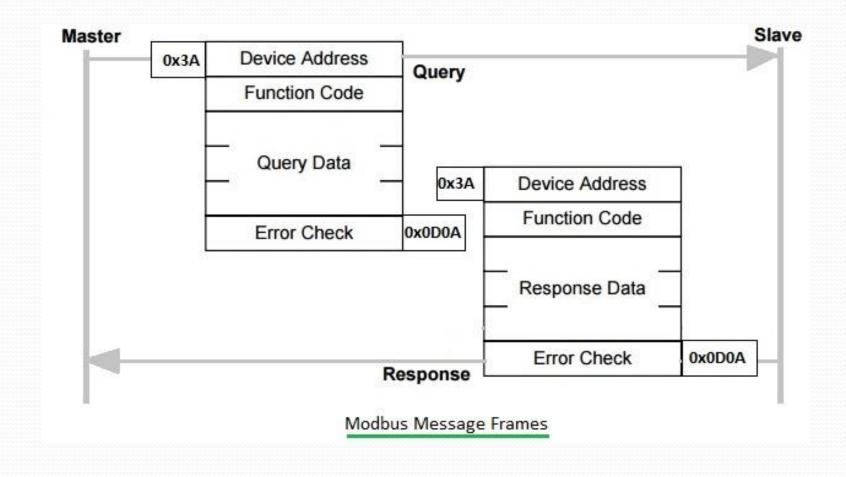
Most common uses of the standard:

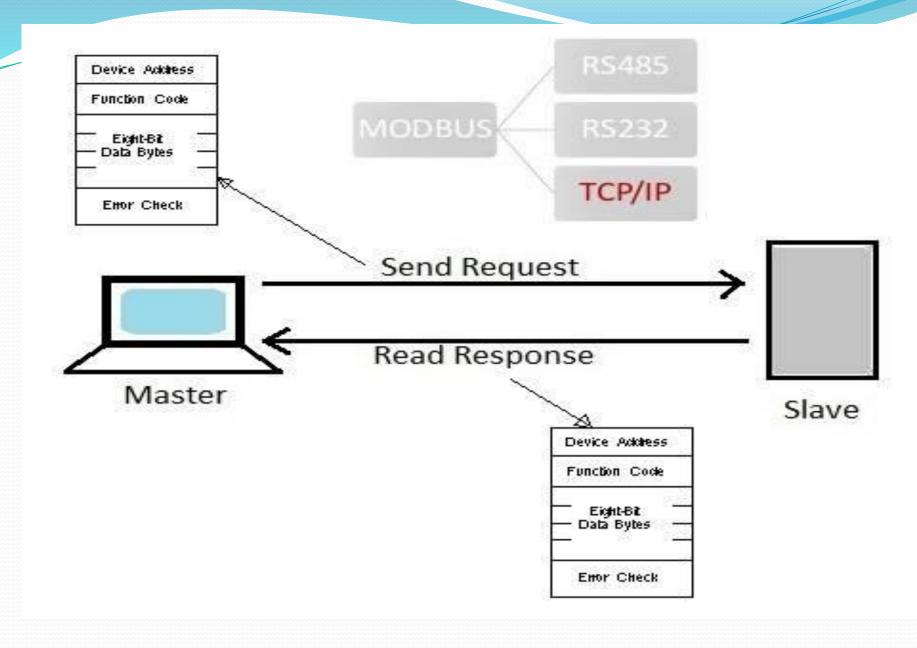
- Multiple master-slave applications
- Sensors and instruments
- Industrial networking
- Building and infrastructure
- Transportation and energy applications

Modbus Message format

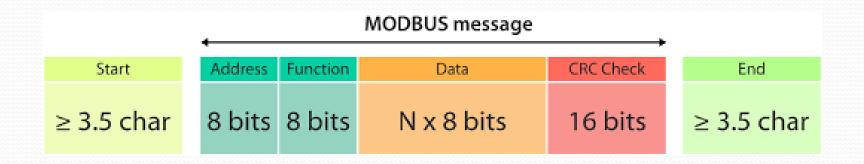
- Modbus protocol works on master-slave model.
- One device on the bus or network can initiate transactions (referred as queries) which can address individual slave devices or broadcasts to all the slave devices.
- The slave device take action as per the Modbus frame received and respond if required in the form of "response frame".

Modbus Message format





Modbus Message Frame



Transmission modes and communication methods

- Modbus has the following communications methods that provides different types of master-slave communication:
- 1. Modbus Serial—At any time, only one Modbus master and one or more Modbus slaves are connected to the same serial bus.
- 2. Modbus Ethernet—At any time, one or more Modbus masters and only one Modbus slave are connected on the same Ethernet network.
- These communications methods use different data transmission modes: Remote Terminal Unit (RTU), American Standard Code for Information Interchange (ASCII), and Transmission Control Protocol (TCP).

Modbus transmission Modes

Transmission Mode	Communications Method	Description
RTU	Serial	Each message data byte consists of two 4-bit hexadecimal characters. Devices and applications transmit each message in a continuous stream of characters.
ASCII	Serial	Each message data byte consists of two ASCII characters.
ТСР	Ethernet	The Modbus data message is encapsulated in a TCP frame.

IEEE 802.15.4e

- IEEE 802.15.4e for industrial applications
- IEEE 802.15.4g for the smart utility networks (SUN)
- The 802.15.4e improves the old standard by introducing mechanisms such as time slotted access, multichannel communication and channel hopping.

IEEE 802.15.4e introduces the following general

functional enhancements:

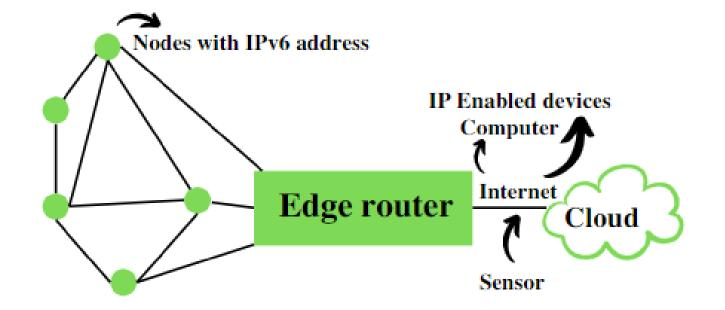
- **1.** Low Energy (LE): This mechanism is intended for applications that can trade latency for energy efficiency. It allows a node to operate with a very low duty cycle.
- 2. Information Elements (IE) It is an extensible mechanism to exchange information at the MAC sublayer.
- **3.** Enhanced Beacons (EB): Enhanced Beacons are an extension of the 802.15.4 beacon frames and provide a greater flexibility. They allow to create application-specific frames.
- 4. **Multipurpose Frame**: This mechanism provides a flexible frame format that can address a number of MAC operations. It is based on IEs.
- 5. MAC Performance Metric: It is a mechanism to provide appropriate feedback on the channel quality to the networking and upper layers, so that appropriate decision can be taken.
- 6. Fast Association (FastA) The 802.15.4 association procedure introduces a significant delay in order to save energy. For time-critical application latency has priority over energy efficiency.

Question

• Explain 6LoWPAN protocol? [8]

6LoWPAN

- 6LoWPAN stands for IPv6 over Low-Power Wireless Personal Area Networks.
- It's a communication protocol designed to enable small, low-power devices to connect over wireless networks.
- 6LoWPAN is an IPv6_protocol, and It's extended from IPv6 over Low Power Personal Area Network.
- As the name itself explains the meaning of this protocol is that this protocol works on Wireless Personal Area Network.
- WPAN is a Personal Area Network (PAN) where the interconnected devices are centered around a person's workspace and connected through a wireless medium.
- 6LoWPAN allows communication using the IPv6 protocol.
- IPv6 is Internet Protocol Version 6 is a network layer protocol that allows communication to take place over the network.
- It is faster and more reliable and provides a large number of addresses.



- 6LoWPAN initially came into existence to overcome the conventional methodologies that were adapted to transmit information.
- But still, it is not so efficient as it only allows for the smaller devices with minimal processing ability to establish communication using one of the Internet Protocols, i.e., IPv6.
- It has very low cost, short-range, low memory usage, and low bit rate.
- It comprises an Edge Router and Sensor Nodes.
- Even the smallest of the IoT devices can now be part of the network, and the information can be transmitted to the outside world as well.
 - For example, LED Streetlights.

- It is a technology that makes the individual nodes IPenabled.
- 6LoWPAN can interact with 802.15.4 devices and also other types of devices on an IP Network.
 - For example, Wi-Fi.
 - It uses AES 128 link layer security, which AES is a block cipher having key size of 128/192/256 bits and encrypts data in blocks of 128 bits each.
- This is defined in IEEE 802.15.4 and provides link authentication and encryption.

Basic Requirements of 6LoWPAN

- The device should be having sleep mode in order to support the battery saving.
- Minimal memory requirement.
- Routing overhead should be lowered.

Features of 6LoWPAN

- It is used with IEEE 802.15,.4 in the 2.4 GHz band.
- Outdoor range: ~200 m (maximum)
- Data rate: 200kbps (maximum)
- Maximum number of nodes: ~100

Advantages & Disadvantages of 6LoWPAN

Advantages of 6LoWPAN

- 6LoWPAN is a mesh network that is robust, scalable, and can heal on its own.
- It delivers low-cost and secure communication in IoT devices.
- It uses IPv6 protocol and so it can be directly routed to cloud platforms.
- It offers one-to-many and many-to-one routing.
- In the network, leaf nodes can be in sleep mode for a longer duration of time.

Disadvantages of 6LoWPAN

- It is comparatively less secure than Zigbee.
- It has lesser immunity to interference than that Wi-Fi and Bluetooth.
- Without the mesh topology, it supports a short range.

Applications of 6LoWPAN

- It is a wireless sensor network.
- It is used in home-automation,
- It is used in smart agricultural techniques, and industrial monitoring.
- It is utilised to make IPv6 packet transmission on networks with constrained power and reliability resources possible.

SMART IRRIGATION SYSTEM BASED ON LORA

Overview

- Water resource one of the most important natural resource problem to be paid more attention in the world in 21st Century.
- Irrigation method in traditional agriculture has low utilization of water resource.
- Here, the irrigation node is mainly composed of LoRa communication module, solenoid valve and hydroelectric generator.
- The irrigation node sends data to cloud through LoRa gateways via wireless transmission.
- The system can be controlled remotely by mobile applications.

Introduction

- LoRa is a designed specifically for long range, low-power communications.
- It provides long-range connectivity by using the chirp spread spectrum technique.
- It can be operated at the ISM frequency band of 433 *M Hz*, 868 *MHz*, and 915 *MHz*..
- Smart irrigation system can utilize water efficiently, in the precision place, at the appropriate time and in the right amount.
- It can also optimize the electricity consumption and labour costs

WHY LoRa ?

- The smart irrigation system equiped with GPRS has the problems of high power consumption.
- On the other hand, the systems use ZigBee or Wi-Fi have the problem of low coverage.
- LoRa Wide Area Network (LoRaWAN) can cover 20 k
 m in rural area and around 8 km in urban area.
- LoRa device can operate up to ten years on battery.

SYSTEM ARCHITECTURE

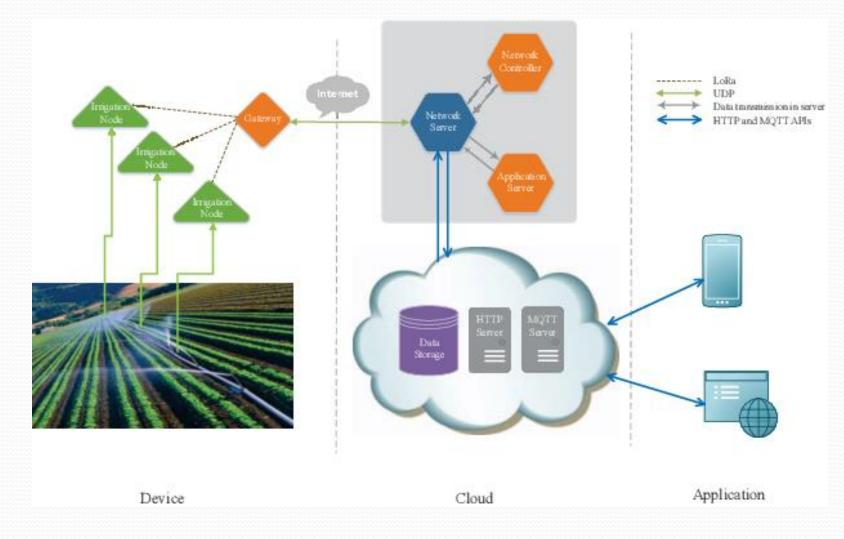


Fig. 1. Illustration for System Architecture

SYSTEM ARCHITECTURE

• DEVICE:

1. Irrigation node is responsible for controlling and reporting status information of solenoid valve.

2. Gateway is responsible for the data forwarding between nodes and server.

• CLOUD:

1. LoRa server is responsible for validation, decryption, and analysis of data received from gateways.

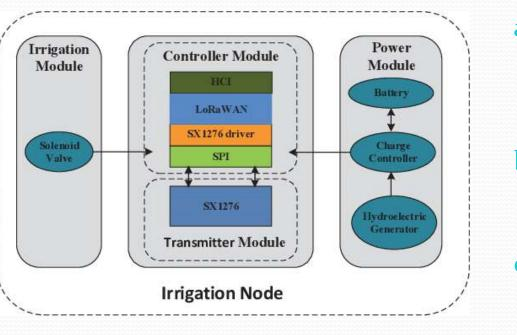
2. Cloud server interact with each other through MQTT and HTTP protocol.

• APPLICATION:

1. Web applications, mobile applications developed in Android or iOS platforms.

2. User can access the status and can control the irrigation node,

SYSTEM ARCHITECTURE DEVICE:



- a) Irrigation Module: Hengda's Solenoid Valve (Dn15 Cro3) Is Made Of All Metal Gear Structure.
- b) Controller Module: The Stm32l151cb (Mcu) Is Chosen To Realize All Control.
- c) Transmitter Module: The Sx1276 Transceiver Provides Lora With Low Power
- d) Power Module: Li-on Battery Can Be Charged By The Hydroelectric Generator

SYSTEM ARCHITECTURE (CLOUD):

- LoRa Network Server: Network Server (NS) is responsible for the gateway protocol .
- LoRa Network Controller: The LoRa server provides a packet type named MAC command.
- Data Storage: Cloud server uses Redis and MySQL to store data.
- HTTP and MQTT APIs are used for both LoRa server and applications to send or get data.

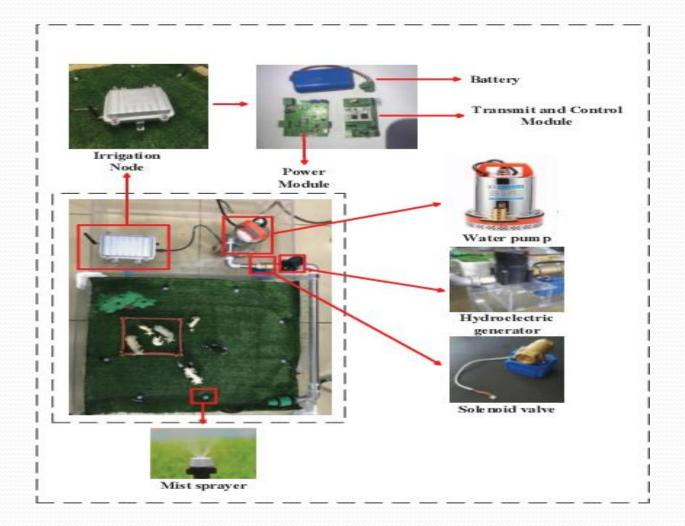
APPLICATION

- A mobile application mainly provides three functions:
 1. View device status.
- 2. Send on/off command.
- 3. Control devices in group.

WORKING

- Check the irrigation node state and the time of the irrigation node send uplink packet. If the command is same with the current state of irrigation nodes, the server will not send down-link command to gateway.
- Server processes the packets from cloud, and distinguish group command messages. Group command messages will send to multiple irrigation nodes by gateway. If not, command message will send to specific irrigation node.
- Gateway send command to specified nodes after irrigation node report the latest state.
- Irrigation node will change the sleep time cycle into 2 minutes if the irrigation node receive open command, meanwhile storage the time into backup register. Besides, the irrigation node will change the sleep time cycle into 10 minutes if the irrigation node receive the off command.
- The irrigation node will report the latest state after all the operations has been performed.

Smart Irrigation Display



Smart Irrigation System Display

Course Outcome CO4: On completion of the unit, learners should be able to Analyze IoT protocols for making loT devices communication